lake Your Health!

Does your life move at a hectic pace?

You may feel stressed from school, after-school activities, peer pressure, and family relationships. Your busy schedule may lead you to skip breakfast, buy lunch from vending machines, and grab whatever is in the refrigerator for dinner when you get home.


Where is the time to think about your health?

Yet healthy behaviors, like nutritious eating and regular physical activity, may help you meet the challenges of your

life. In fact, healthy eating and regular exercise may help you feel energized, learn better, and stay alert in class. These healthy habits may also lower your risk for diseases such as diabetes, asthma, heart disease, and some forms of cancer.







Did you know?

- From 2003 to 2004, approximately 17.4 percent of U.S. teens between the ages of 12 and 19 were overweight.
- Overweight children and teens are at high risk for developing serious diseases. Type 2 diabetes and heart disease were considered adult diseases, but they are now being reported in children and teens.

Dieting is not the answer.

The best way to lose weight is to eat healthfully and be physically active. It is a good idea to talk with your health care provider if you want to lose weight.

Many teens turn to unhealthy dieting methods to lose weight, including eating very little, cutting

out whole groups of foods (like grain products), skipping meals, and fasting. These methods can leave out important foods you need to grow. Other weight-loss tactics such as smoking, self-induced vomiting, or using diet pills or laxatives can lead to health problems.

In fact, unhealthy dieting can actually cause you to gain more weight because it often leads to a cycle of eating very little, then overeating or binge eating. Also, unhealthy dieting can put you at greater risk for growth and emotional problems.

Take Charge.

What You Can Do

This booklet is designed to help you take small and simple steps to keep a healthy weight. It gives you basic facts about nutrition



and physical activity, and offers practical tools that you can use in your everyday life, from reading food labels and selecting how much and what foods to eat, to replacing TV time with physical activities.

Healthy Eating

Eating healthfully means getting the right balance of nutrients your body needs to perform every day. You can find out more about your nutritional needs by checking out the 2005 Dietary Guidelines for Americans. Published by the U.S. Government, this publication explains how much of each type of food you should eat, along with great information on nutrition and physical activity. The guidelines suggest the number of calories you should eat daily based on your gender, age, and activity level.

According to the guidelines, a healthy eating plan includes:

- fruits and vegetables
- fat-free or low-fat milk and milk products
- lean meats, poultry, fish, beans, eggs, and nuts
- whole grains

2 Take Charge of Your Health!

In addition, a healthy diet is low in saturated and *trans* fats, cholesterol, salt, and added sugars.

When it comes to food portions, the *Dietary Guidelines* use the word "servings" to describe a standard amount of food. Serving sizes are measured as "ounce-" or "cupequivalents." Listed below are some tips based on the guidelines that can help you develop healthy eating habits for a lifetime.



Eat fruits and vepetables every day.

When consumed as part of a well-balanced and nutritious eating plan, fruits and vegetables can help keep you healthy.

You may get your servings from fresh, frozen, dried, and canned fruits and vegetables. Teenagers who are consuming 2,000 calories per day should aim for 2 cups of fruit and 2 1/2 cups of vegetables every day. You may need fewer or more servings depending on your individual calorie needs, which your health care provider can help you determine.

Fruits and Vepetables

What counts as a serving?	1 serving* equals	
Fruits like apples, oranges, bananas, and pears	1 medium fruit	
Raw leafy vegetables like romaine lettuce or spinach	1 cup	
Cooked or raw vegetables	1/2 cup	
Chopped fruit	1/2 cup	
Dried fruits (raisins or apricots)	1/4 cup	

^{*} Note: All serving size information is based on *Dietary Guidelines for Americans 2005* (www.healthierus.gov/dietaryguidelines).

Count your calcium.

Calcium helps strengthen bones and teeth. This nutrient is very important, since getting enough calcium now can reduce the risk for broken bones later in life. Yet most teens get less than the recommended 1,200 mg of calcium per day. Aim for at least three 1 cupequivalents of low-fat or fat-free calcium-rich foods and beverages each day.



Calcium-rich Foods

What counts as a serving?	1 cup-equivalent equals	
Yogurt, low-fat or fat-free	1 cup	
Cheddar cheese, low-fat	1 ^{1/2} ounces	
American cheese, fat-free	2 ounces	
Soy-based beverage (soy milk) with added calcium	1 cup	

Power up with protein.

Protein builds and repairs body tissue like muscles and organs. Eating enough protein can help you grow strong and sustain your energy levels. Teens need five and one-half 1 ounce-equivalents of protein-rich foods each day.



Protein Sources


What counts as a serving?	1 ounce-equivalent equals
Lean meat, poultry, or fish	1 ounce
Beans (canned or cooked dry beans)	1/4 _{cup}
Tofu	1/4 cup
Eggs	1
Peanut butter	1 tablespoon
Veggie burger made with soy	A $2^{1/2}$ ounce burger equals two and one-half 1 ounce-equivalents
Nuts/Seeds	1/2 ounce

Take Charge of Your Health!

Co whole prain.

Grain foods help give you energy. Whole-grain foods like whole-wheat bread, brown rice, and oatmeal usually have more nutrients than refined grain products. They give you a feeling of fullness and add bulk to your diet.

Try to get six 1 ounce-equivalents of grains every day, with at least three 1 ounce-equivalents coming from whole-grain sources.



Whole-prain Sources



What counts as a serving?	1 ounce-equivalent equals
Whole-grain bread	1 slice
Whole-grain pasta (cooked)	1/2 cup
Brown rice (cooked)	1/2 cup
Foods made with bulgur (cracked wheat) like tabouli salad	1 cup
Ready to eat whole-grain breakfast cereals like raisin bran	About 1 cup

Know your fats.

Fat is also an important nutrient. It helps your body grow and develop, and it is a source of energy as well—it even keeps your skin and hair healthy. But be aware that some fats are better for you than others. Limit your fat intake to 25 to 35 percent of your total calories each day.

Unsaturated fat can be part of a healthy diet—as long as you do not eat too much since it is still high in calories. Good sources include:

- olive, canola, safflower, sunflower, corn, and soybean oils
- fish like salmon, trout, tuna, and whitefish
- nuts like walnuts, almonds, peanuts, and cashews

Limit saturated fat, which can clog your arteries and raise your risk for heart disease. Saturated fat is found primarily in animal products and in a few plant oils like:

- butter
- full-fat cheese
- whole milk
- fatty meats
- coconut, palm, and palm kernel oils

Limit *trans* fat, which is also bad for your heart. *Trans* fat is often found in:

- baked goods like cookies, muffins, and doughnuts
- snack foods like crackers and chips

- vegetable shortening
- stick margarine
- fried foods

Look for words like "shortening," "partially hydrogenated vegetable oil," or "hydrogenated vegetable oil" in the list of ingredients. These ingredients tell you that the food contains *trans* fat. Packaged food products are required to list *trans* fat on their Nutrition Facts.



saturated sed od solo saturated calories iron anemia unsaturated unsaturated

Replenish your body with iron.

Teen boys need iron to support their rapid growth—most boys double their lean body mass between the ages of 10 and 17.
Teen girls also need iron to support growth and replace blood lost during menstruation.

To get the iron you need, try eating these foods:

- fish and shellfish
- lean beef
- iron-fortified cereals
- enriched and whole-grain breads
- cooked dried beans and peas like black beans, kidney beans,

black-eyed peas, and chickpeas/garbanzo beans

spinach

Control your food portions.

The portion sizes that you get away from home at a restaurant, grocery store, or school event may contain more food than you need to eat in one sitting. Research shows that when people are served more food, they eat more food. So, how can you control your food portions? Try these tips:

When eating out, share your meal, order a half-portion, or order an appetizer as a main meal. Be aware that some appetizers are larger than others and

6 Take Charge of Your Health!

- can have as many calories as an entree.
- Take at least half of your meal home.
- When eating at home, take one serving out of a package (read the Nutrition Facts to find out how big a serving is) and eat it off a plate instead of eating straight out of a box or bag.
- Avoid eating in front of the TV or while you are busy with other activities. It is easy to lose track of how much you are eating if you eat while doing other things.
- Eat slowly so your brain can get the message that your stomach is full.

Do not skip meals. Skipping meals may lead you to eat more high-calorie, high-fat foods at your next meal or snack. Eat breakfast every day.

Read food labels.

When you read a food label, pay special attention to:

- Serving Size. Check the amount of food in a serving. Do you eat more or less? The "servings per container" line tells you the number of servings in the food package.
- Calories and Other Nutrients. Remember, the number of calo-

- ries and other listed nutrients are for one serving only. Food packages often contain more than one serving.
- Percent Daily Value. Look at how much of the recommended daily amount of a nutrient (% DV) is in one serving of food—5-percent DV or less is low and 20-percent DV or more is high. For example, if your breakfast cereal has 25percent DV for iron, it is high in iron.



Nutrit	tion	Fac	cts			
Amount per Serving						
Calories from Fat 110						
Total Fat 12g			18%			
Saturated Fat 3g			15%			
Trans Fat 1.5q						
Cholesterol 30mg			10%			
Sodium 470mg			20%			
Total Carbohy	,	a	10%			
Dietary Fiber 0g			0%			
Sugars 5q						
Protein 5g						
r retem eg						
Vitamin A			4%			
Vitamin C			2%			
Calcium			20%			
Iron			4%			
* Percent Daily Values are based on a 2,000 calorie diet. Your Daily Values may be higher or lower depending on your calorie needs:						
	Calories	2,000	2,500			
Total Fat Sat Fat Cholesterol Sodium	Less than Less than Less than	65g 20g 300mg 2,400mg	80g 25g 300mg			
Total Carbohydrate Dietary Fiber	Less man	300g 25g	2,400mg 375g 30g			

Plan meals and snacks.

You and your family have busy schedules, which can make eating healthfully a challenge. Planning ahead can help. Think about the meals and snacks you would like for the week—including bag lunches to take to school—and help your family make a shopping list. You may even want to go grocery shopping and cook together.

Jumpstart your day with breakfast.

Did you know that eating breakfast can help you do better in school? By eating breakfast you can increase your attention span and memory, have more energy, and feel less irritable and restless. A breakfast that is part of a healthy diet can also help you maintain an appropriate weight now and in the future.

Bap it! Pack your lunch.

Whether you eat lunch from school or pack your own, this meal should provide you with one-third of the day's nutritional needs. A lunch of chips, cookies, candy, or soda just gives you lots of calories, but not many nutrients. Instead of buying snacks from vending machines at school, bring food from home. Try packing your lunch with a lean turkey sandwich on whole-grain bread, healthy foods like fruits, vegetables, low-fat yogurt, and nuts.





Snack smart.

A healthy snack can contribute to a healthy eating plan and give you the energy boost you need to get through the day. Try these snack ideas, but keep in mind that most of these foods should be eaten in small amounts:

- fruit—any kind—fresh, canned, dried, or frozen
- peanut butter on rice cakes or whole-wheat crackers
- baked potato chips or tortilla chips with salsa
- veggies with low-fat dip
- string cheese, low-fat cottage cheese, or low-fat yogurt
- frozen fruit bars, fruit sorbet, or low-fat frozen yogurt
- vanilla wafers, graham crackers, animal crackers, or fig bars
- popcorn (air popped or low-fat microwave)

8 Take Charge of Your Health!

Eat dinner with your family.

For many teens, dinner consists of eating on the run, snacking in front of the TV, or nonstop munching from after school to bedtime. Try to eat dinner as a family instead. Believe it or not, when you eat with your family you are more likely to get more fruits, vegetables, and other foods with the vitamins and minerals your body needs. Family meals also help you reconnect after a busy day. Talk to your family about fitting in at least a few meals together throughout the week.



Limit fast food and choose wisely.

Like many teens, you may eat at fast food restaurants often. If so, you are probably taking in a lot of extra calories from added sugar and fat. Just one value-sized fast food meal of a sandwich, fries, and sweetened soda can have more calories, fat, and added sugar than anyone should eat in an entire day.

The best approach is to limit the amount of fast food you eat. If you do order fast food, try these tips:

- Skip "value-sized" or "supersized" meals.
- Choose a grilled chicken sandwich or a plain, small burger.
- Use mustard instead of mayonnaise.

- Limit fried foods or remove breading from fried chicken, which can cut half the fat.
- Order garden or grilled chicken salads with light or reducedcalorie dressings.
- Choose water, fat-free, or lowfat milk instead of sweetened soda.



Rethink your drinks.

Soda and other sugary drinks have replaced milk and water as the drinks of choice for teens and adults alike. Yet these drinks are actually more like desserts because they are high in added sugar and calories. In fact, soda and sugar-laden drinks may contribute to weight problems in kids and teens. Try sticking to water, low-fat milk, or fat-free milk.



Physical Activity

Like eating well, physical activity may help you feel good. Being physically active may:

- Help you control your weight, build lean muscle, and reduce your body fat.
- Strengthen your bones.
- Increase flexibility and balance.
- Reduce your risk for chronic diseases like type 2 diabetes, heart disease, and high blood pressure.

Physical activity also has possible emotional and social benefits, including:

- Improving your self-esteem and mood.
- Decreasing feelings of anxiety and depression.
- Helping you do better in school.
- Improving your teamwork skills through sports.



Physical activity should be part of your daily life, whether you play sports, take P.E. or other exercise classes, or even get from place to place by walking or bicycling. Teens should be physically active for 60 minutes or more on most, preferably all, days of the week.

Turn off the TV and pet moving!

Can too much TV contribute to weight problems? Several research

studies say yes. In fact, one study noted that boys and girls who watched the most TV had more body fat than those who watched TV less than 2 hours a day.

Try to cut back on your TV, computer, and video game time and get



Choose activities you like and stick to them.

Being physically active does not mean you have to join a gym or play a competitive sport. You can take a brisk walk around your neighborhood or even turn up the music and dance. Try some of these ideas:

- Play volleyball
- Swim laps
- Jump rope

- Shoot baskets
- Ride your bike
- Run

Take Charge of Your Health!

moving instead. Here are some tips to help you break the TV habit.

- Tape your favorite shows and watch them later. This cuts down on TV time because you plan to watch specific shows instead of zoning out and flipping through the channels indefinitely.
- Replace after-school TV watching and video game use with physical activities. Get involved with activities at your school or in your community.



Look for chances to move more and eat better at home, at school, and in the community.

It is not easy to maintain a healthy weight in today's environment. Fast food restaurants on every corner, vending machines at schools, and not enough safe places for physi-





cal activity can make it difficult to eat healthfully and be active. Busy schedules may also keep families from fixing and eating dinners together.

Understanding your home, school, and community is an important step in changing your eating and activity habits. Your answers to the questions on this checklist can help you identify barriers and ways to change your behavior to support your success.

Home

- Is the kitchen stocked with fruits, vegetables, low-fat or fat-free milk and milk products, whole-grain items, and other foods you need to eat healthy?
- Can you get water and low-fat or fat-free milk instead of soda, sweetened tea, and sugary fruit drinks?

What you can do at home.

Talk to your family about making changes that encourage healthy eating and regular physical activity. Dance to music, run around the park, or play basketball together. Help your family plan weekly menus and shopping lists. Get involved with shopping and cooking too. See the Other Resources section for recipe lists.

- 3. Do you pack healthy lunches to take to school?
- 4. Does your family eat dinner together a few times per week?
- 5. Do you have sports or exercise equipment at home, including balls, bikes, and jump ropes?
- 6. Do you limit the hours you spend watching TV or playing video or computer games?

School


- Does the cafeteria offer healthy foods such as salads and fruit?
- 2. Are there vending machines in school where you can buy snacks and drinks like baked chips, fig bars, and bottled water?
- 3. Do you take gym class on a regular basis?
- 4. Are there after-school sports or other physical activities available aside from gym class?

What you can do at school.

Form a group of students and ask the principal for healthier food choices in principal for healthier food choices in the cafeteria or in vending machines. You can also ask for more P.E. classes or you can also ask for more physical activities.

Community (Where You Live)

- Are there bike paths, hiking trails, swimming pools, parks, or open fields that are safe to use?
- 2. Is there a community center, church, or other place that offers classes such as dance, self-defense, or other physical activities?
- 3. Are there grocery stores that offer fruits, vegetables, and other healthy foods?
- 4. Do the streets have sidewalks so you can walk safely?



What you can do in your community.

Write to local politicians and newspapers about the need for more places to play and exercise in your community. Also, be creative. Locate programs or places that you can get to by bus or train. Stay after school for activities or join local youth groups (such as church groups) and encourage them to offer opportunities for physical activity. The YMCA, 4-H, and the Boys and Girls Clubs of America are examples of organizations that offer youth health programs.

12 Take Charge of Your Health!



Change Occurs Slowly

Old habits are hard to break and new ones, especially those related to eating and physical activity, can take months to develop and stick with. Here are some tips to help you in the process:

- Make changes slowly. Do not expect to change your eating or activity habits overnight. Changing too much too fast can hurt your chances of success.
- Look at your current eating and physical activity habits and at ways you can make them healthier. Use a food and activity journal for 4 or 5 days, and write down everything you eat, your activities, and your emotions. Review your journal to get a picture of your habits. Do you skip breakfast? Are you eating fruits and vegetables every day? Are you physically ac-

tive most days of the week? Do you eat when you are stressed? Can you substitute physical activity for eating at these times? For tips on keeping a food and activity diary, check out the website of the American Academy of Family Physicians at www.familydoctor.org. You can also buy inexpensive journals at grocery stores, discount stores, or online bookstores.

- Set a few realistic goals for yourself. First, try cutting back the number of sweetened sodas you drink by replacing a couple of them with unsweetened beverages. Once you have reduced your sweetened soda intake, try eliminating these drinks from your diet. Then set a few more goals, like drinking low-fat or fat-free milk, eating more fruits, or getting more physical activity each day.
- Identify your barriers. Are there unhealthy snack foods at home that are too tempting? Is the food at your cafeteria too high in fat and added sugars? Do you find it hard to resist drinking several sweetened sodas a day because your friends do it? Use the tips that start on page 11 to identify changes you can make.





- Get a buddy at school or someone at home to support your new habits. Ask a friend, sibling, parent, or guardian to help you make changes and stick with your new habits.
- * Know that you can do it! Use the information in this booklet and the resources listed at the end to help you. Stay positive and focused by remembering why you wanted to be healthier—to look, feel, move, and learn better. Accept relapses—if you fail at one of your nutrition or physical activity goals one day, do not give up. Just try again the next day. Also, share this information with your family. They can support you in adopting healthier behaviors.

Take Charge of Your Health!